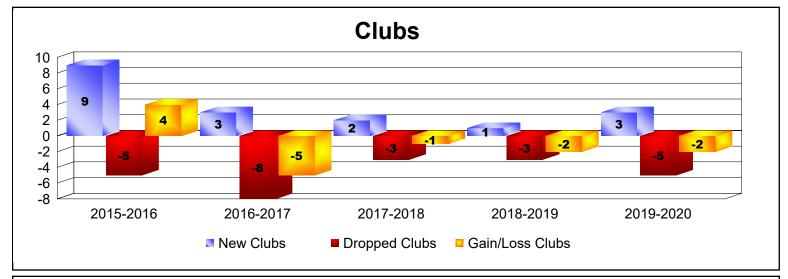
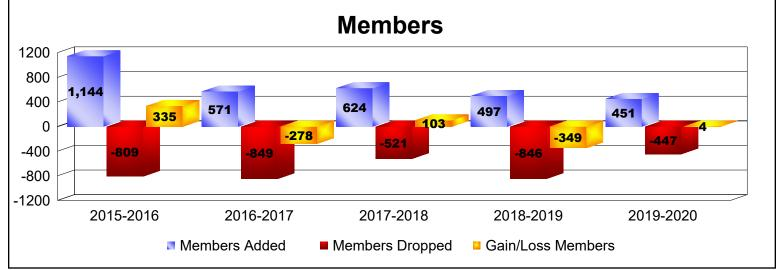
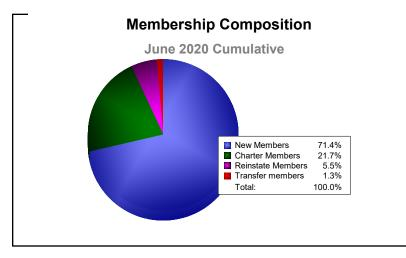
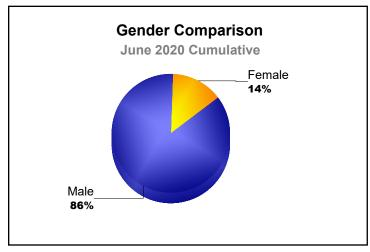
District 356 B As of June 2020 Cumulative

Year	New Clubs	Dropped Clubs	Gain/ Loss Clubs	New Members	Charter Members	Reinstate Members	Transfer Members	Total Member Added	Total Members Dropped	Gain/ Loss Members
2015-2016	9	-5	4	800	304	37	3	1144	-809	335
2016-2017	3	-8	-5	388	127	52	4	571	-849	-278
2017-2018	2	-3	-1	534	61	21	8	624	-521	103
2018-2019	1	-3	-2	397	55	34	11	497	-846	-349
2019-2020	3	-5	-2	322	98	25	6	451	-447	4
Average	4	-5	-1	488	129	34	6	657	-694	-37









MBR0065 Page 1 of 1 7/7/2020 3:45:26AM